

AFG-4000 Series

Arbitrary Function Generator

FEATURES

- Provide Single-channel or Dual-channel Output
 Single Channel: AFG-4125E/4125AE(25 MHz)
 Dual Channel: AFG-4225E/4235/4260/4280/4210H/4225H(25/35/60/80/100/250 MHz)
- Built-in Sine, Square, Triangle, Ramp, Pulse, Noise, Harmonic Wave, Arbitrary Wave
- Min. Resolution : 1 μHz
- Sampling Rate: AFG-4225H: 1.25 GSa/s; AFG-4235/4260/4280/4210H: 500 MSa/s; AFG-4125E/4125AE/4225E: 125 MSa/s
- Amplitude Resolution: AFG-4125E/4125AE/4225E: 14 bits; AFG-4235/4260/4280/4210H/4225H: 16 bits
- Memory Length: AFG-4225E/4235/4260/4280/4210H/4225H: 10 M/per channel; AFG-4125E/4125AE: 16 k/per Channel
- Modulation: AM,DSB-AM,FM,PM,PWM,ASK,PSK,BPSK,QPSK,FSK,FSK,4FSK,OSK,SUM
- Built-in Sweep, Burst, Counter Function
- AFG-4125AE Built-in Power Amplifier Function
- Communication Interface: AFG-4235/4260/4280/4210H/4225H Provide USB, LAN Interface AFG-4125E/4125AE/4225E Provide USB Interface
- 8" TFT LCD Display, 800 x 480 Resolution
- Multi-Touch Display : AFG-4235/4260/4280/4210H/4225H



25 to 250 MHz Frequency Bandwidth Selections to Meet Diverse Signal Generation Needs!

AFG-4000 series arbitrary function generator series is GW Instek's first arbitrary function generator series to be equipped with an 8" large touch screen. The frequency bandwidth of the single-channel models is 25 MHz, and dual-channel models feature 250/100/80/60/35/25 MHz frequency bandwidth selections. The entire series provides high resolution of 1 µHz and has built-in standard waveforms such as sine wave, square wave, triangle wave, pulse wave, noise wave, harmonic wave, etc. The highest bandwidth 250 MHz model provides 1.25 GSa/s sample rate; the mid-range models ranging from 35 MHz to 100 MHz provide 500 MSa/s sample rate; and the 25 MHz entry-level models have a sampling rate of 125 MSa/s. For vertical resolution, the 35 MHz to 250 MHz models feature 16-bit resolution, and 25 MHz entry-level models provide 14-bit resolution. In addition, in terms of memory depth, dual channel 25 MHz to 250 MHz models provide 10 M memory depth, and entry-level single channel 25 MHz models provide arbitrary waveform editing function with 16k memory depth. The entire series has built-in 146 arbitrary waveforms for editing and output.

The dual-channel models provide dual-channel related settings such as frequency coupling, amplitude coupling and tracking, allowing users to quickly set the output related to the two channels. In terms of modulation function, the AFG-4000 series provides AM, DSB-AM, FM, PM, PWM, ASK, PSK, BPSK, QPSK, FSK, 3FSK, 4FSK, OSK, SUM and other modulation signal outputs. Standard functions include Sweep and Burst outputs and the Counter function. AFG-4125AE has a built-in power amplifier. The power output of the amplifier reaches 10 W, and the amplification factor reaches 10 times to produce a maximum output of 22 V. The independent input/output power amplifier provides a bandwidth range from 5 Hz to 100 kHz, which can be used for audio signal and other application requirements.

The AFG-4000 series is equipped with an 8-inch high-resolution TFT LCD, and models above 35 MHz are equipped with the touch screen function. The configuration of touch screen makes inputting parameters more convenient. Users only need to touch parameters such as Frequency, Amplitude or DC offset, and a numeric input window will appear on the screen. Users can intuitively input parameters through this window or the numeric keys on the AFG-4000 panel. Through the 8" large screen, touch screen and diverse built-in waveforms, users can control it at will to meet their signal generation needs.

As for the interfaces, the 25 MHz models: AFG-4125E/4125AE/4225E have a built-in USB Host/Device interfaces, and the models with higher bandwidths ranging from 35 MHz to 250 MHz come standard with USB Host/Device and LAN interfaces.

SELECTION GUIDE

Model	AFG-4125E	AFG-4125AE*	AFG-4225E	AFG-4235	AFG-4260	AFG-4280	AFG-4210H	AFG-4225H
No. of Channel	Si	ngle	Dual					
Frequency Range (Sine)	25	MHz	25 MHz	35 MHz	60 MHz	80 MHz	100 MHz	250 MHz
Sample Rate (Sa/s)	125 M			500 M 1.25 C		1.25 G		
Amplitude Resolution		14 bits	16 bits					
Memory Length	16	k/CH	10 M/CH					
Touch Panel		N/A	Yes					
Communication Interface	U	SB(Host, Devic	e) USB(Host, Device), LAN					

^{*}AFG-4125AE built-in power amplifier function

8" TOUCH SCREEN DISPLAY





The AFG-4000 series is equipped with an 8-inch high-resolution TFT LCD, and models above 35 MHz are equipped with the touch screen function.

The configuration of touch screen makes inputting parameters more convenient. Users only need to touch parameters such as Frequency, Amplitude or DC offset, and a numeric input window will appear on the screen. They can intuitively enter setting parameters through this window or the numeric keys on the AFG-4000 series.

WIDE FREQUENCY SELECTION

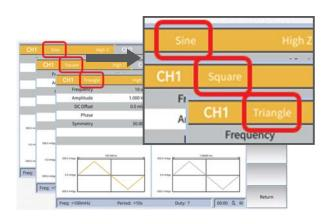
Channel	Model	Display	Main Output
	AFG-2225	3.5" TFT LCD	25 MHz
	AFG-4225E	8" TFT LCD	25 MHz
	MFG-2230M	4.3" TFT LCD	30 MHz
	AFG-4235	8" TFT LCD Touch Screen	35 MHz
	AFG-4260	8" TFT LCD Touch Screen	60 MHz
Dual-CH	MFG-2260M	4.3" TFT LCD	60 MHz
Dual-CH	MFG-2260MFA	4.3" TFT LCD	60 MHz
	MFG-2260MRA	4.3" TFT LCD	60 MHz
	AFG-4280	8" TFT LCD Touch Screen	80 MHz
	AFG-4210H	8" TFT LCD Touch Screen	100 MHz
	MFG-2220HM	4.3" TFT LCD	200 MHz
	AFG-4225H	8" TFT LCD Touch Screen	250 MHz

Channel	Model	Display	Main Output
	AFG-2005	3.5" 3-color LCD	5 MHz
	AFG-2012	3.5" 3-color LCD	12 MHz
	AFG-2025	3.5" 3-color LCD	25 MHz
	AFG-2105	3.5" 3-color LCD	5 MHz
	AFG-2112	3.5" 3-color LCD	12 MHz
	AFG-2125	3.5" 3-color LCD	25 MHz
Single-CH	MFG-2110	4.3" TFT LCD	10 MHz
Single-CH	MFG-2120	4.3" TFT LCD	20 MHz
	MFG-2120MA	4.3" TFT LCD	20 MHz
	AFG-4125E	8" TFT LCD	25 MHz
	AFG-4125AE	8" TFT LCD	25 MHz
	MFG-2130M	4.3" TFT LCD	30 MHz
	MFG-2160MF	4.3" TFT LCD	60 MHz
	MFG-2160MR	4.3" TFT LCD	60 MHz

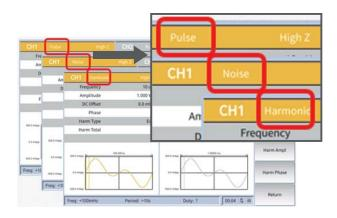
The bandwidth range covers from 25 MHz to 250 MHz. Combined with the original AFG/MFG series, GW Instek signal source selections are rich and

diverse, which can meet users' usage habits and diverse testing needs.

BUILT-IN VARIOUS STANDARD WAVEFORMS

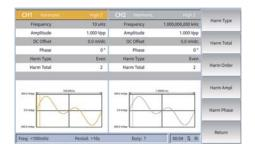


Various standard waveforms are built-in, such as sine wave, square wave, triangle wave, pulse wave, noise wave, harmonics, etc., allowing users to



easily select and set to generate the waveforms required for their applications.

D. HARMONIC SIGNAL GENERATOR



The harmonic signal generator can simulate the harmonic signal of the switching power supply and test the characteristics of the EMI power filter.

Users can set the amplitude and phase of each order signal to achieve the desired signal. AFG-4000 can set and generate up to 16 th order harmonics.

RICH BUILT-IN ARBITRARY WAVEFORM SELECTIONS




Users can use the built-in 146 application arbitrary waveforms for signal editing and output.

ARB's built-in waveforms include Common, Medical, Standard, or Math and Trigonometric, Window, Engineer, and Segmented Modulation related waveforms


From the panel, users can select built-in waveforms and edit, save, recall and output arbitrary waveforms.


COMMON WAVEFORMS INCLUDE DC AND ABSSINEHALF WAVEFORMS

DC



MATH WAVEFORMS INCLUDE AIRY AND BESSELJ WAVEFORMS

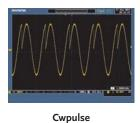




ENGINEERING WAVEFORMS INCLUDE TV, VOICE, CWPULSE, SWINGOSC, ROUNDSHALF AND OTHER WAVEFORMS






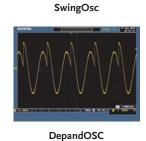




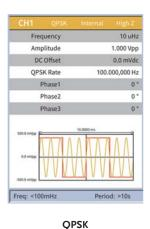
Roundshalf

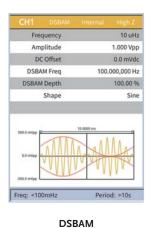


Blaseiwave



BUILT-IN RICH MODULATION WAVEFORMS





CH1			
Freq	quency		10 uHz
Amp	olitude		1.000 Vpp
DC	Offset		0.0 mVde
PW	M Rate	100.0	000,000 H
Dev	viation		0.00 9
	Shape		Sine
		10.0000 ms	
0.0 m/ypp 2		10.0000 mis	

PWM

CH1			
Free	quency		10 uHz
Amp	plitude		1.000 Vpp
DC	Offset		0.0 mVdd
SU	M Freq	100.	000,000 Hz
SUM	Depth		50.00 %
	Shape		Sine
		10.0000 ms	2:
500.0 mVpp \$2 0.0 mVpp \$2	JAAA	10.0000 ms	AAV

SUM

Provides a wide range of modulation signals, including analog and digital modulation, such as AM, DSB-AM, FM, PM, PWM, ASK, PSK, BPSK, QPSK, FSK, 3FSK, 4FSK, OSK, SUM and other modulation signals.


Suitable for various tests such as fundamental frequency function of communications system, motor control and lighting adjuster, etc.

PROVIDES SWEEP, BURST, COUNTER FUNCTIONS



Sweep

Frequency sweeping function can be set to sine wave, square wave, triangle wave and arbitrary wave mode. Linear/logarithmic output can be set to meet various application requirements with different sweeping methods. Frequency sweep can test the frequency response of electronic components such as filters and low-frequency amplifiers, etc.



Burst

Supports N-cycle or Gate mode triggering, and can adjust its duration, operating frequency, waveform polarity and internal or external triggering to achieve discontinuous output related applications.



Counter

Provides 100 mHz to 200 MHz frequency counter function

POWER AMPLIFIER




AFG-4125AE features a power amplifier with a built-in amplifier that can independently input/output 10 W power and has a gain of 10 times.

This power amplifier has a bandwidth of 5 Hz to 100 kHz and can be used as an audio amplifier; or for a power component characteristic test; for a drive amplifier for piezoelectric components (collocate with an impedance transformer, 10 W output).

Users can connect the AFG-4125AE's low-frequency amplifier to a speaker and use it as the driver source for the speaker, which is a common educational application.

PANEL INTRODUCTION



SPECIFICATIO	NS						
Models		AFG-4125E AFG-4125AE AFG-4225E	AFG-4235 AFG-4260 AFG-4280 AFG-4210H	AFG-4225H			
Channels		1 = =					
		1	2				
Waveforms		Sine, Square, Triangle, Ramp, Pulse, Noise, Harmonic wave, Arbitrary wave					
Arbitrary Functions			one, equate, mange, namp, raise, more mane, mane	a, nate			
ARB Function			Built-in				
Sample Rate (*1)		125 MSa/s 15 MHz	500 MSa/s	1.25 GSa/s MHz			
Repetition Rate (Arb Waveform Length	otrary Wave)	2 to 16 K points	2 to 10 M points	WHZ			
Amplitude Resolution	on	14 bits		bits			
Minimum Rise and		< 10 ns	< 8 ns	< 5ns			
Jitter			8 ns				
Non-Volatile Memor		From point 2 to 16,384	32 MB From point 2 to 10,240	000			
User-defined Outpu User-defined Outpu		From point 2 to 16,384	From point 2 to 10,240 From point 2 to 10,240				
Output Mode	i Marker Section	110111 postez 10 10,001	1 to 1,000,000 cycles or infinite mode	1000			
Frequency Characte	eristics						
Sine		25 MHz	35 MHz 60 MHz 80 MHz 100 MHz	250 MHz			
Square Pulse		5 MHz 5 MHz	15 MHz 30 MHz	50 MHz			
Triangle, Ramp		1 MHz	3 MHz	5 MHz			
Noise (-3 dB)		25 MHz BW	35 MHz BW 60 MHz BW 80 MHz BW 100 MHz BW	120 MHz BW			
Harmonic Wave		12.5 MHz	17.5 MHz 30 MHz 40 MHz 50 MHz	125 MHz			
Resolution			1 μHz or 10 significant figures	1 + 0 + 40 **			
Accuracy Stability Aging		-	±2 ppm at 25 °C ± 5 °C ±1 ppm, per 1 year	±1 ppm at 0 to 40 °C			
Tolerance			±1 ppm				
Output Characterist							
Output Amplitude	Into 50 Ω	1 mVpp to 10 Vpp, for ≤ 25 MHz : 1 mVr	op to 5 Vpp, for ≤ 60 MHz ; 1 mVpp to 2.5 Vpp, for ≤ 100 MHz	1 mVpp to 10 Vpp, for ≤ 40 MHz ; 1 mVpp to 5 Vpp, for ≤ 80 MHz			
1	Open-circuit			1 mVpp to 2.5 Vpp, for ≤ 120 MHz; 1 mVpp to 1 Vpp, for ≤ 250 MHz 2 mVpp to 20 Vpp, for ≤ 40 MHz; 2 mVpp to 10 Vpp, for ≤ 80 MHz			
	- pen-circuit	2 mVpp to 20 Vpp, for \leq 25 MHz ; 2 mV	pp to 10 Vpp, for ≤ 60 MHz ; 2mVpp to 5 Vpp, for ≤ 100 MHz	2 mVpp to 20 Vpp, for ≤ 40 MHz ; 2 mVpp to 10 Vpp, for ≤ 80 MHz 2 mVpp to 5 Vpp, for ≤ 120 MHz ; 2 mVpp to 2 Vpp, for ≤ 250 MHz			
Bandwidth Fatness		<10 MHz- 10 2 dp - <60 MHz 0 2 dp - <	100 MHz: ±0.5 dB; (relative to 100 kHz Sine wave, 1 Vpp,50 Ω)	≤10 MHz:±0.2 dB;≤60 MHz:±0.3 dB;≤100 MHz:±0.5 dB;≤160 MHz:±1 dB;			
L.				≤250 MHz: ±1.5 dB; (relative to 1 kHz Sine wave, 1 Vpp, 50 Ω)			
Accuracy Resolution		±(2% of setting + 1 mVpp) (1 kHz sine, 0 V offset, >10 mV 0.1 mVpp or 4 digits (The amplitude ≥ 1 Vpp is 1 mVpp)	pp)				
Output Impedance		50 Ω (Typical)					
Output Protection		Short circuit protection, the output will be automatically tu	rned off when overloaded				
DC Offset	Range	± (10 Vpk – Amplitude Vpp / 2),(High resistance)					
	Accuracy	± (3 % of setting + 5 mV + amplitude Vpp * 0.5 %)	± (1 % of setting + 5 mV	+ amplitude Vpp * 0.5 %)			
Sine Wave Characte	Resolution	0.1 mVpp or 4 digits (The amplitude > 1 Vpp is 1 mVpp)					
Harmonic Distortion		DC to 1 MHz: <-	65 dBc : 1 MHz to 10 MHz; <-60 dBc ;	DC to 1 MHz: <-65 dBc ; 1 MHz to 10 MHz: <-60 dBc			
	- (- /		c; 60 MHz to 100 MHz: <-50 dBc Typical (0 dBm)	10 MHz to 120 MHz:<-50 dBc;120 MHz to 250 MHz:<-45 dBc Typical (0 dBm)			
Total Harmonic Dist		< 0.05%, 10 Hz to 20 kHz, 1 Vpp					
Non-harmonic Disto	ortion	≤10 MHz: <-70 dBc; >10 MHz: <-70 dBc + 6 dB/sound into	erval; Typical (0 dBm)				
Phase Noise Square Wave Chara	ctoristics	10 MHz: ≤-110 dBc/Hz Typical (0 dBm, 10 kHz offset)					
Rise/Fall Time	icteristics	< 30 ns	< 8 ns	< 5 ns			
Overshoot		Typical (100 kHz, 1 Vpp) < 5 %, (1 Vpp, 50 Ω)		p) < 3 %, (1 Vpp, 50 Ω)			
Duty Cycle		50.00 % (fixed)					
Ramp Wave Charac	teristics	0.107 - 6 1 1 - 1 - 1 - 1 - 1 - 1 - 1	0()				
Linearity Symmetry		< 0.1 % of peak output (typical 1 kHz, 1 Vpp, symmetry 50 0.0 % to 100.0 %	70)				
Pulse Wave Charact	teristics	447444					
Period		200 ns to 1000 ks	66.667 ns to 1000 ks 40 ns to 1000 ks	20 ns to 1000 ks			
Pulse Width		≥ 48 ns	≥ 18 ns ≥ 12 ns	≥7 ns			
Duty Cycle Rise and Fall Time		0.1 % to 99.9 % (limited by the frequency setting) ≥ 32 ns (limited by the pulse width setting)	≥ 8 ns (limited by the pulse width setting)	≥7 ns (limited by the pulse width setting)			
Overshoot		Typical (100 kHz, 1 Vpp) < 5 %	Typical (100 kH	z, 1 Vpp) < 3 %			
Jitter		< 2 ns	≤5 MHz: 2 ppm + 300 ps , >5 MHz	:: 300 ps (rms), typical (1 Vpp, 50 Ω)			
Noise Wave Charac	teristics						
Types Bandwidth (-3 dB)		25 MHz BW	Gaussian white noise 35 MHz BW 60 MHz BW 80 MHz BW 100 MHz BW	120 MHz BW			
Harmonic Wave Ch	aracteristics	ES WITE DW	SS WITE DW OU WITE DW TOU MITE BW	120 WITZ DW			
Harmonic Number			≤16				
Frequency Range		1 μHz to 12.5 MHz	1μ Hz to 17.5 MHz	1 μHz to 125 MHz			
Harmonic Type	la .	Odd, even, sequential, custom Each harmonic amplitude can be set					
Harmonic Amplitud Harmonic Phase	ne .	Each harmonic amplitude can be set					
Advanced Waveform	n Characteristics	"					
Modulation Function	n	AM, DSB-AM, FM, PM, PWM, ASK, PSK, BPSK, QPSK, FSK	, 3FSK, 4FSK, OSK, SUM				
Sweep Function Burst Function		Support type: Linear, logarithmic, Step					
Burst Function Counter Function		Support type: count (1 to 1000,000 cycles), Infinite, gated Support frequency range: 100 mHz to 200 MHz					
Power Amplifier Fun	nction	- Support Support	-				
Input/Output Chara							
Channel Coupling		Channel copy, amplitude syn, frequency syn, align phase					
Input		External modulation input, External trigger input, External Internal clock output, Sync output	clock input				
Output General Specification	ons	internal clock output, sync output					
Display	Туре	8-inch color LCD display					
1	Resolution	800 Horizontal × 480 Vertical pixels					
	Color	65,536 colors, 16 bits, TFT	14-12	touch			
Communication Inte	Touch Screen Capacitive erface	USB Host, USB Device		touch B Device, LAN			
Power	Source	100 to 240 V (±10%), 50/60 Hz	33011030, 03				
1	Power Consumption	Less than 50 VA					
L	Fuse	250V, F2AL					
Operating Environment	Temperature to Satisfy Operating Temperature	18 °C to 28 °C 0 °C to 40 °C					
Livionment	Operating Temperature Relative Humidity	0 °C to 40 °C Less than 35 °C : ≤ 90 % relative humidity ; 3 5°C to 40 °C :	< 60% relative humidity				
1	Installation Category	CAT II					
	Operating Altitude	Operating 3,000 meters ; Non-operation 12,000 meters					
Storage Temperatur	e	-20 °C to 60 °C, Humidity : ≤70 %					
Pollution Degree Safety Designed		IEC 61010 degree 2, Indoor use EN61010-1					
Cooling Method		Smart fan cooling					
Dimensions & Weig	ht	340 (W) × 177 (H) × 90 (D) mm; Approx. 2.5 kg					

Note: *1. The User's available range of the sample rate is from 1 μ Sa/s to 75 MSa/s. (AFG-4125E/4125AE/4225E is from 1 μ Sa/s to 30 MSa/s) *2. Not specifically labeled, the load defaults to 50 Ω. *3. DC offset set to zero.

Specifications subject to change without notice. AFG-4000D1_E_BH_202502

ORDERING INFORMATION

AFG-4125E
AFG-4125AE
AFG-4225E
AFG-4225E
AFG-4235
AFG-4260
AFG-4280
AFG-4280
AFG-4210H
AFG-4225H
AFG-4225H
AFG-4225H
AFG-4225H
AFG-4260
AFG-4280
AFG-4280
AFG-4280
AFG-4280
AFG-4280
AFG-4210H
AFG-425H
AFG-425H
AFG-425H
AFG-425H
AFG-425H
AFG-425H
AFG-425H
AFG-425H
AFG-426A
AFG-4275H
AFG-

ACCESSORIES

USB Cable x 1, Power Cord x 1

AFG-4125E/4125AE: Test Lead, BNC to Alligator Clips Cable x 1
AFG-4225E/4235: Test Lead, BNC to Alligator Clips Cable x 2
AFG-4260/4280/4210H/4225H: Test Lead, BNC Cable x 2

OPTIONAL ACCESSORIES

GTL-101 Test Lead, BNC (P/M) to Alligator, approx. 1100 mm
GTL-110 BNC Cable, BNC (P/M) to BNC (P/M), approx. 1000 mm

GOOD WILL INSTRUMENT CO., LTD.

No.7-1, Jhongsing Road, Tucheng Dist., New Taipei City 236, Taiwan T +886-2-2268-0389 F +886-2-2268-0639 E-mail: marketing@goodwill.com.tw







